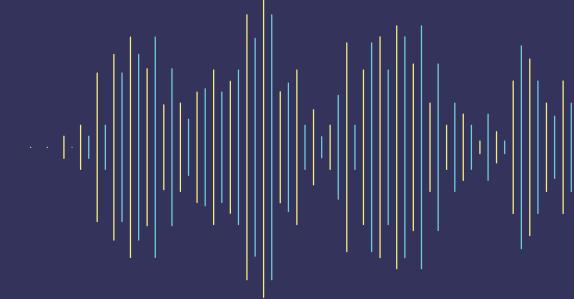


## **Audio Demo**

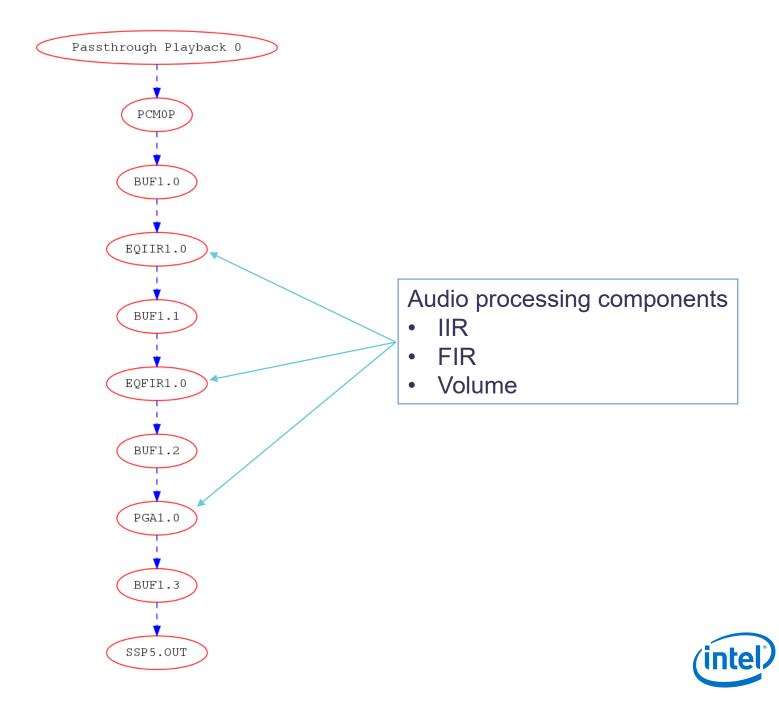


## Seppo Ingalsuo and Ranjani Sridharan

Open Source Summit + Embedded Linux Conference Europe 2018

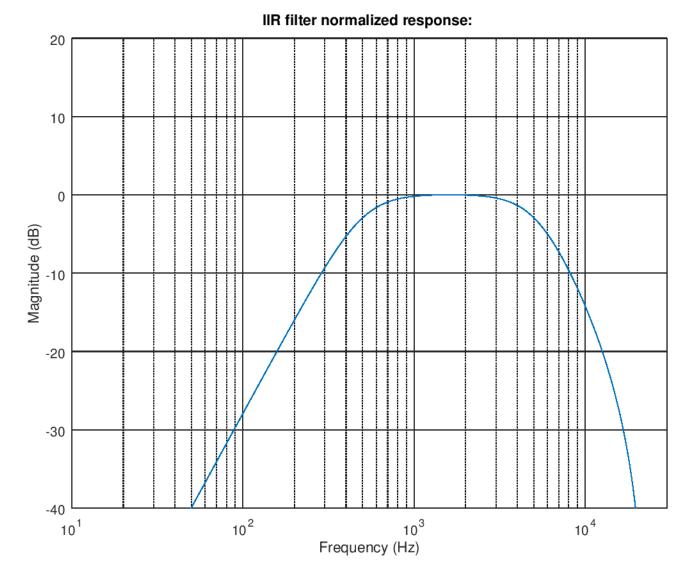


## The Firmware Topology



EQ Demo: Band-Pass with IIR

- 2<sup>nd</sup> order Butterworth high-pass at 500 Hz
- 2<sup>nd</sup> order Butterworth low-pass at 5000 Hz

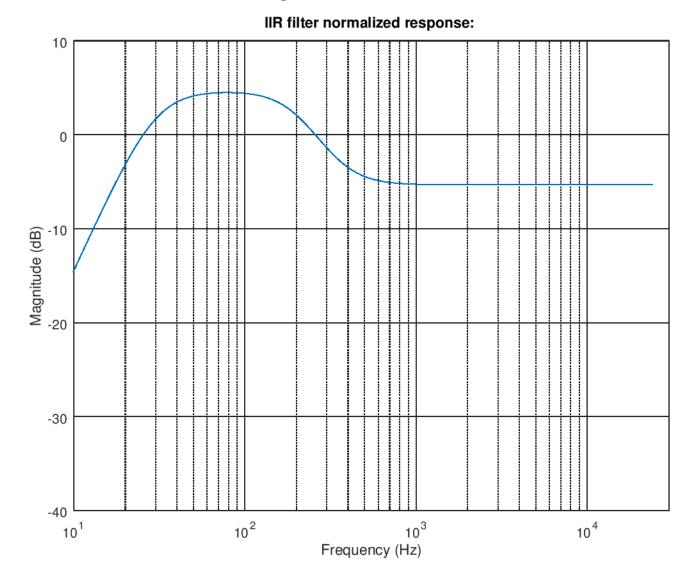




EQ Demo: Bass Boost with IIR

- 2<sup>nd</sup> order high-pass at 30 Hz

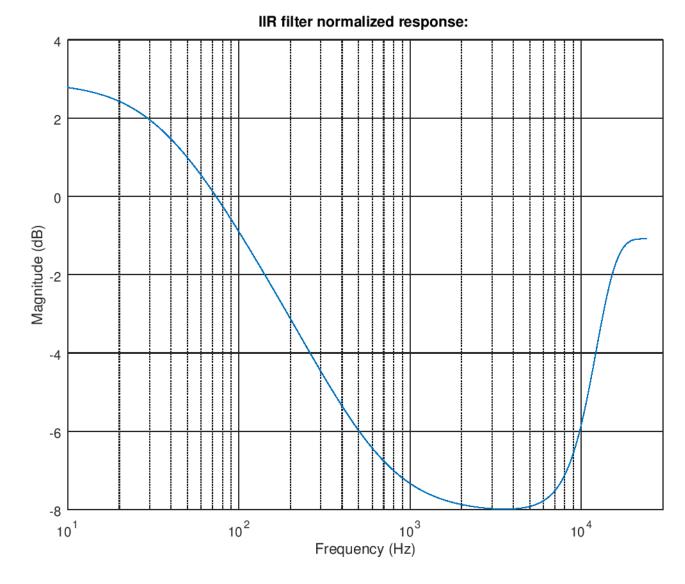
- 2<sup>nd</sup> order low-shelf at 200 Hz with 10 dB gain





EQ Demo: Loudness Effect with IIR – Target Delta of Two Subjective Equal Loudness Contours

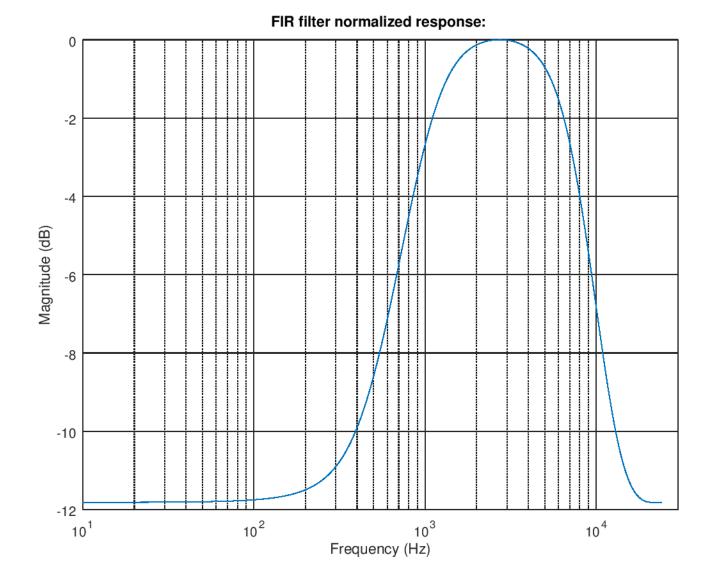
- Four low-shelf 1<sup>st</sup> order blocks at 40, 80, 200, 400 Hz with 3 dB gain
- One high-shelf 2<sup>nd</sup> order block at 13 kHz with 7 dB gain
- Manual design





EQ Demo: Mid-Boost with FIR

- A ~100 tap FIR with a parametric EQ shape as design target
- Target was low-shelf at 1 kHz and high-shelf at 7 kHz, both 2<sup>nd</sup> order, -12 dB gain

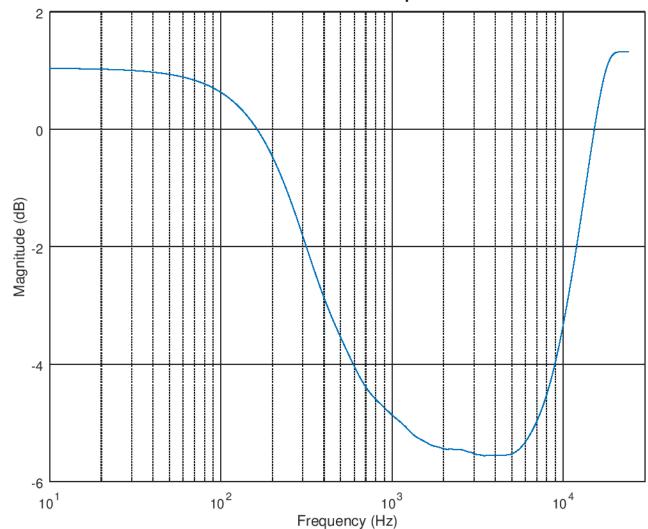




EQ Demo: Loudness Effect with FIR – Target Delta of Two Subjective Equal Loudness Contours

- A ~140 tap filter, automatic design

- Can you hear/see difference to similar IIR design?



FIR filter normalized response:



## Legal notices and disclaimers

- This document contains information on products, services and/or processes in development. All information provided here is subject to change without notice. Contact your Intel representative to obtain the latest forecast, schedule, specifications and roadmaps.
- Intel technologies' features and benefits depend on system configuration and may require enabled hardware, software or service activation. Learn more at intel.com, or from the OEM or retailer. No computer system can be absolutely secure.
- Tests document performance of components on a particular test, in specific systems. Differences in hardware, software, or configuration will affect actual performance. Consult other sources of information to evaluate performance as you consider your purchase. For more complete information about performance and benchmark results, visit <u>http://www.intel.com/performance</u>.
- Cost reduction scenarios described are intended as examples of how a given Intel-based product, in the specified circumstances and configurations, may affect future costs and provide cost savings. Circumstances will vary. Intel does not guarantee any costs or cost reduction.
- Statements in this document that refer to Intel's plans and expectations for the quarter, the year, and the future, are forwardlooking statements that involve a number of risks and uncertainties. A detailed discussion of the factors that could affect Intel's results and plans is included in Intel's SEC filings, including the annual report on Form 10-K.
- The products described may contain design defects or errors known as errata which may cause the product to deviate from published specifications. Current characterized errata are available on request.
- No license (express or implied, by estoppel or otherwise) to any intellectual property rights is granted by this document.
- Intel does not control or audit third-party benchmark data or the web sites referenced in this document. You should visit the referenced web site and confirm whether referenced data are accurate.
- Intel and the Intel logo are trademarks of Intel Corporation in the U.S. and/or other countries. \*Other names and brands may be claimed as the property of others.



© 2018 Intel Corporation.